

#### DRLVE S/JFE ALABAMA



### SPEEDING Why Faster Isn't Safer





#### Speeding & Teen Deaths

#### • Speeding = 33% of All Fatal Crashes (IIHS)





#### Speeding & Teen Deaths

- Speeding = 33% of All Fatal Crashes (IIHS)
- Car Crashes = #1 Cause of Accidental Teen Deaths (cpc)





- Speeding = 33% of All Fatal Crashes (IIHS)
- Car Crashes = #1 Cause of Accidental Teen Deaths (cpc)
- 2,883 Teen Drivers (13–19) Died from Crash Injuries in 2022 (NCIPC)

#### Speeding & Teen Deaths

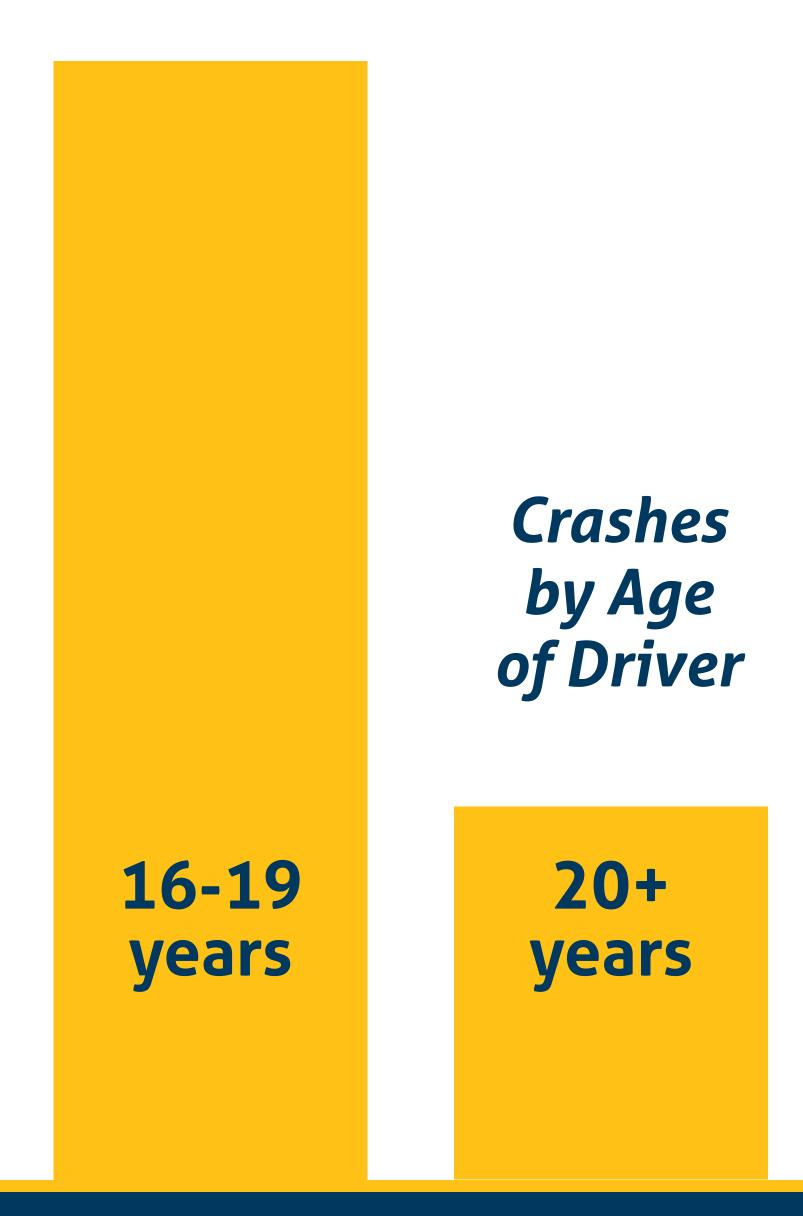




#### **Teens and Risk**

• 16–19-year-olds crash 3x more than drivers over 20








#### **Teens and Risk**

- 16–19-year-olds crash 3x more than drivers over 20
- 16–17 = highest risk








#### **Teens and Risk**

- 16–19-year-olds crash 3x more than drivers over 20
- 16–17 = highest risk
- Teens take more risks and have less experience





### **Teens and Speeding Habits**

#### **55%** go 10+ mph over the limit





#### **Teens and Speeding Habits**

# 55% go 10+ mph over the limit



- **26%** of "aggressive" teens speed 20+ mph over



#### **Teens and Speeding Habits**

55% go 10+ mph over the limit

69% speed just to keep up with traffic



- **26%** of "aggressive" teens speed 20+ mph over



### Speeding: It's Fun?

 17% of teens say speeding is fun









#### Speeding: It's Fun?

- 17% of teens say speeding is fun
- 48% of girls and 36% of boys speed









#### Speeding: It's Fun?

- 17% of teens say speeding is fun
- 48% of girls and 36% of boys speed
- Most don't think about the real consequences









### Real Costs of Speeding

• Fines, higher insurance, and risk of license loss






### **Real Costs** of Speeding

- Fines, higher insurance, and risk of license loss
- Alabama's Graduated **Driver License law** cracks down on dangerous driving



#### High-speed Collisions: Look at the Damage







• 1 in 3 teen driver deaths involves speeding (NHTSA, 2023)





- 1 in 3 teen driver deaths involves speeding (NHTSA, 2023)
- Most teens who die in crashes are passengers (Children's Hospital of Philadelphia Research Institute)





- 1 in 3 teen driver deaths involves speeding (NHTSA, 2023)
- Most teens who die in crashes are passengers (Children's Hospital of Philadelphia Research Institute)
- Crash risk triples with teen **passengers** (AAA Foundation)





- 1 in 3 teen driver deaths involves speeding (NHTSA, 2023)
- Most teens who die in crashes are passengers (Children's Hospital of Philadelphia Research Institute)
- Crash risk triples with teen **passengers** (AAA Foundation)
- Your speed = their life on the line (Peer pressure + fast driving = deadly mix)







#### Speed = Danger

#### More speed = less reaction time





#### Speed = Danger

- More speed = less reaction time
- Crashes are harder, injuries worse





#### Speed = Danger

- More speed = less reaction time
- Crashes are harder, injuries worse
- Don't throw away your safety (or money)



#### Slow Down. Save Lives.



Learn more at DriveSafeAlabama.org

